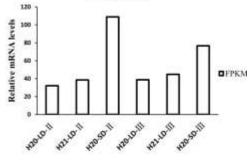
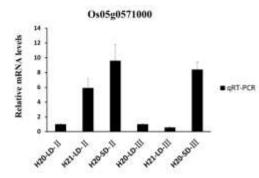
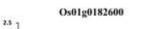



Os02g0771100

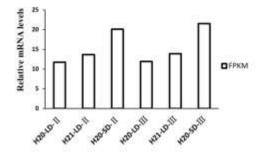




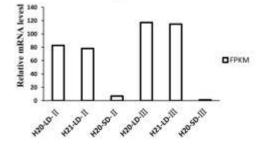


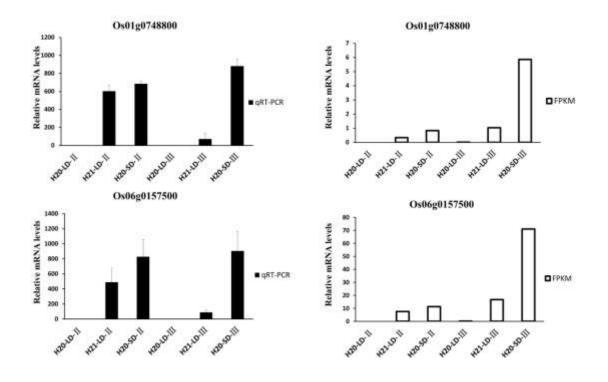


Os05g0571000



Os01g0182600





Appendix C Expression patterns of DEGs in H20-LD compared with H20-SD and H21-LD at periods II and III. The relative expression of key genes are detected by qRT-PCR.